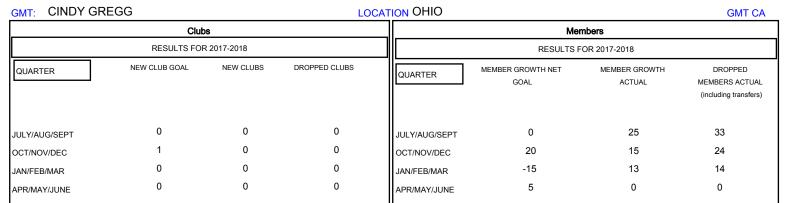
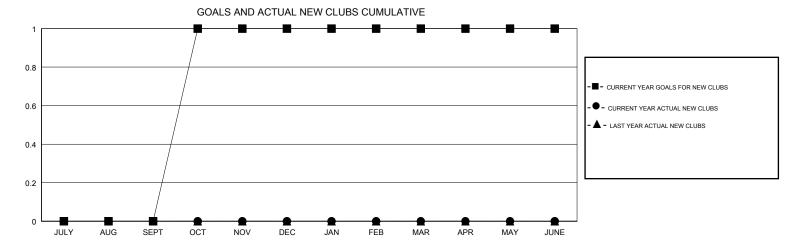


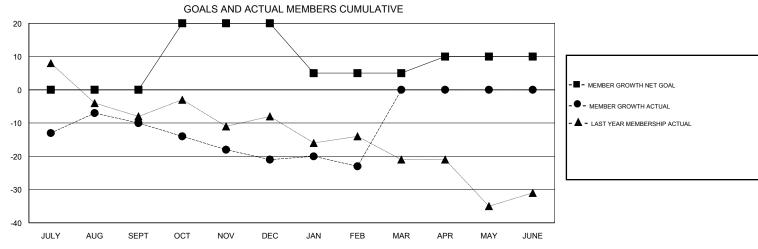
MONTHLY MEMBERSHIP PROGRESS REPORT

District 13 OH7

Results as of: 02/28/2018







DROPPED CLUBS: 0 DROPPED MEMBERS		26 CLUBS OF 55 ADDED 1 OR MORE NEW MEMBERS	GENDER DISTRIBUTION MALE 1,003 (68.00%) FEMALE 472 (32.00%) Women Percentage Fiscal Year Goal: 34%	
DECEASED	13	CLICK HERE FOR CUMULATIVE MEMBERSHIP DATA	TOTAL FAMILY UNIT MEMBERS	354
CLUB CANCELLED	0		FAMILY MEMBERS PAYING HALF	178
OTHER	58		DUES	'''
TOTAL	71		1	